

D'Nealian

Handwriting

CC

0:05 / 0:09

D

Handwriting Reimagined!

SAVVAS

realize...

Savvas Realize[™] is the online learning management system from Savvas Learning Company for *D'Nealian® Handwriting*. Savvas Realize is one of the edtech industry's most versatile learning management systems (LMS). It's engineered to support schools with seamless LMS integration and auto-rostering. Your full suite of personalized teaching and learning tools is just a click away.





Table of Contents

Getting Started	3
Navigation	5
Flexibility)
Integration 10)

Sign In for **Anytime**, **Anywhere** Digital Access



1

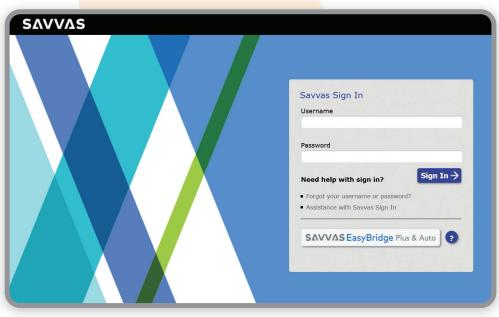
Go to **Savvas.com/handwritingtrial** and complete the form.

2

Check your email to retrieve your username and password.



Go to **SavvasRealize.com**, click Sign In, and enter your credentials.





Handwriting **Reimagined**

D'Nealian Handwriting, the original manuscript-cursive handwriting program, now provides full digital functionality on Savvas Realize. Engaging resources support hands-on, tactile handwriting skill development.

Robust Printable Resources

- Print on-demand Student Edition PDEs
- Additional Practice worksheets for every lesson

Interactive Student Practice

• Stroke Modeling Animation

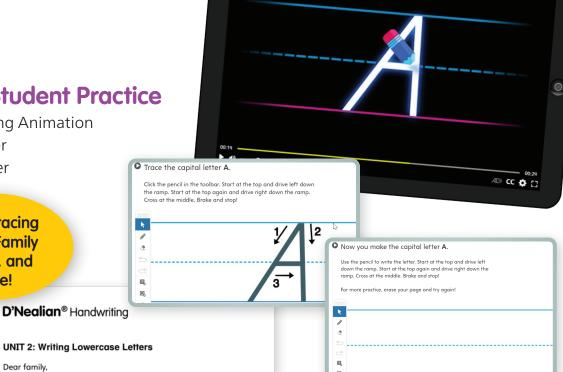
PLUS: Tracina

Cards, Family

Letters, and

More!

- Trace the Letter
- Write the Letter



Your student is now learning to form letters using the D'Neali Handwriting program. The following information may help ye understand D'Nealian handwriting instruction:

- The class is learning manuscript printing, in which letters are separately
- The model letters your student is learning may be different you learned to print. D'Nealian letters slant, and many have strokes. These ending strokes will make it easy for letters to later when the class learns cursive handwriting.
- Your student's handwriting may differ somewhat from our s alphabet or from the handwriting of other students. The D'I philosophy respects individuality.
- Your student is learning to form lowercase letters in groups similar writing strokes. Learning letters in groups enables stu write words immediately.

Celebrate and encourage your student's growing handwriting

Sincerely

Dear family.

D'Nealian® Handwriting

Unidad 2: Escribir las letras minúsculas

Estimada familia:

Su estudiante está aprendiendo a formar las letras utilizando el Programa de Caligrafía D'Nealian. La siguiente información le puede ayudar a entender de qué se trata la enseñanza D'Nealian:

- La clase está aprendiendo a escribir las letras en imprenta, que son letras que se forman por separado.
- Los modelos de letras que su estudiante está aprendiendo pueden ser diferentes de los que usted aprendió a escribir. Las letras D'Nealian son inclinadas y muchas tienen trazos finales. Estos trazos finales harán que sea más fácil unir las letras, más adelante cuando la clase aprenda la escritura cursiva.
- La letra de su estudiante puede diferir un poco de nuestro alfabeto ejemplar o de la letra de otros estudiantes. La filosofía D'Nealian respeta la individualidad.
- Su estudiante está aprendiendo a formar las letras minúsculas según grupos de letras con trazos similares. Aprender las letras en estos grupos les permite a los estudiantes escribir palabras de inmediato.

Celebre las destrezas de la caliarafía que está desarrollando su

Welcome Home

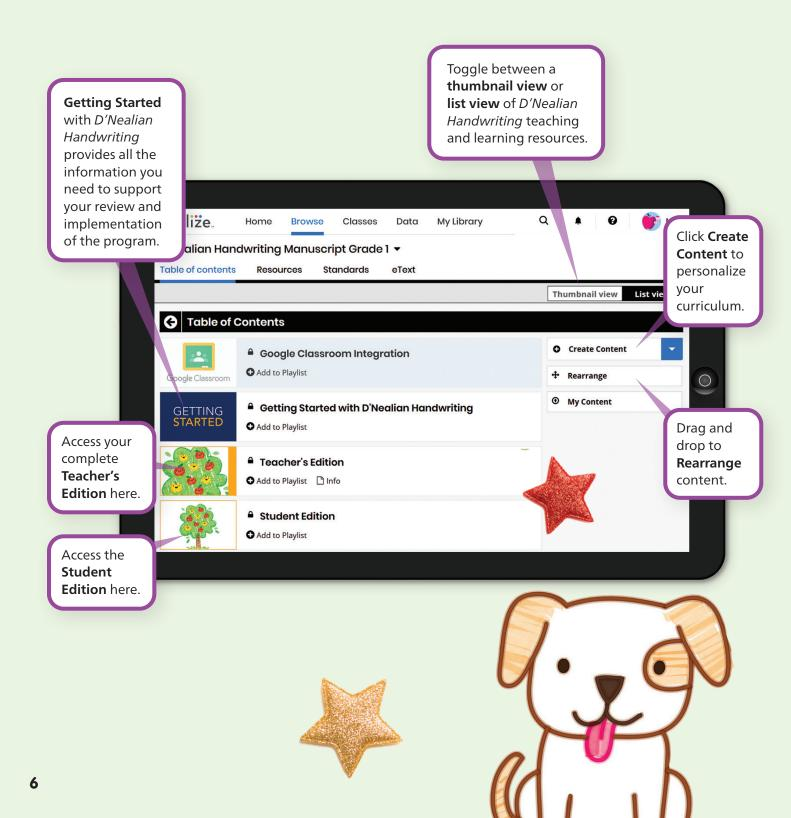
Welcome to *D'Nealian Handwriting* online. From this screen you can easily access your program, classes, or data.

realize. Home Browse C	Classes Data My Library		Q 🔺 🥹 💕 M	Is. •
Ms. Smith Grade 3 H Ling No upci	oming assignments	E Assignments	My Programs All Content	×
		 Calendar Students & Groups Data 	Literacy DNealian Handwriting Cursive Grade 4	
	View All >	Programs	D'Nealian Handwriting Cursive Grade 5	
			Literacy D'Nealian Handwriting Manuscript Grade 1	
			Literacy D'Nealian Handwriting Manuscript Grade K	
			Literacy DNealian Handwriting Transition to Cursive Grade 2	
	realize. Home Browse	Classes Data My Lik	brary	Q 🔺 😧 🂕 Ms
1	Browse All Conten	LITE		Crodo Subject Foverites
Click Browse to see all available grade levels.		D'Nealian Handwr Manuscript Grade	riting D'Nealian Handwriting 6 K Manuscript Grade 1	D'Nealian Handwriting Transition to Cursive Grade 2
2 Then, select your grade level.	LITERACY D'Nocilian Handwriting Cursive Grade 3	D'Neclian Handwr Cursive Grade 4	ERACY riting Divodian Handwriting Cursive Grade 5	



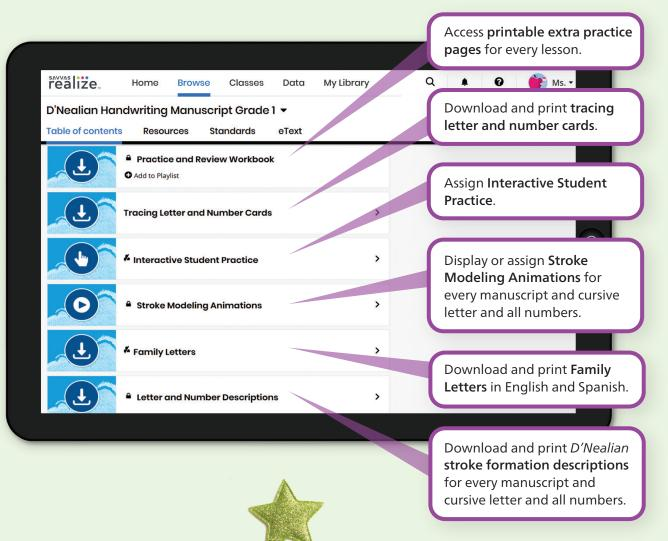






Navigation







Assign Activities

1

Identify the activity you want to assign.

2

Click on **Assign** for a given activity.

3

Fill in the date and instructions, then enter a class, group, or student name.

4

Click on Assign.

5

Click on the **Classes tab** to add students, edit information, and form or manage groups quickly and easily.

5	
realize. Home Browse Classes Data My Library	Q 🔺 🥹 한 Ms. 🕶
D'Nealian Handwriting Manuscript Grade 1 🔻	
Table of contents Resources Standards eText	
	Thumbnail view List view
G Interactive Student Practice	
	• Create Content
Interactive Student Practice: Manuscript >	• My Content
Interactive Student Practice Capital >	
realize. Home Browse Classes Data MyLibrary	Q. 🔺 😧 💣 MS.
D'Nealian Handwriting Manuscript Grade 1 🗸	
Table of contents Resources Standards eText	Thumbnail view List view
Interactive Student Practice: Manuscript Lowercase Letters	
Interactive Student Practice: Manuscript a	• Create Content
2 C Assign • Add to Playlist 🗅 Info	My Content
Interactive Student Practice: Manuscript b Assign Add to Playlist Info	
Interactive Student Practice: Manuscript c Assign Add to Playlist Info	
Create an assignment	×
Title Enter	a class, group, or student name 😮
	Smith Grade 1
Start date Due date 10/04/2021 to 10/06/2021 the	e
3 Set start and end times 🕑	
Complete the assignment.	
225 characters remaining	
	Cancel Assign 4

Make It Your Own with Playlists

- Rearrange content.
- Add your own links and information.
- Upload resources.
- Reorder content to match your district's scope and sequence.



Partnerships and Exclusive Tools Google for Education + realize

🛃 Google Classroom

Presiding Animations Brokes Modeling Animations

Share supported content from your Realize programs with your classes. Just click "Share Google Classroom" and Realize will do the rest for you.



realize.	Home	Browse	Classes	Data	My Library	Q		0	한 Ms. •	
D'Nealian Har	ndwritin	g Cursive	Grade 4	•						
Table of content	s Reso	ources	Standards	eText						
		Dheelin		itin n Or	unius Orașis d					
Your Co	ntent for	' D Nealia	n Hanawi	iting Cl	irsive Grade 4			Canaal		
Choose file:								Canaal	dd	
Attach fro	om Compu	ter 💧	Attach from	n Google D	rive 🔷 Atto	ch fron	n Micros	oft OneDr	ive	
What type of file	can I attach	7 0								
										$\overline{}$
Title:										
Description:										
optional										
				1.1						
UI certify that I h	have the right	s to distribute	this content a	ng that it d	pes not violate the Te	erms of U	Jse.			
							0	ancel	Add	

Add links from your Google Drive directly into your Realize lessons and quickly assign those links to your students.



Secure Roster Sync


Be off and running when class starts. Sync your Google Classroom rosters easily with Realize. Students log in once and have access to everything.


Assignment and Score Sharing

Assignable content shows in the student's Google Classroom stream. Completed work is shared and recorded in both Realize and Google Classroom.

Google and the Google logo are registered trademarks of Google, LLC. OneDrive is a registered trademark of Microsoft Corporation. Canvas® is a registered servicemark of Instructure, Inc. Schoology™ is a trademark of Schoology Inc.

Integration









Certified Learning Tools Interoperability (LTI^{*}) Provider Realize "plays nice" with any certified LMS. Choose the system that works best for you. Easily upload Realize programs onto your Learning Management System (LMS) and immediately start teaching.

ConeDrive

With Savvas Realize, you can connect your digital content seamlessly with Microsoft[®] OneDrive[®].

SAVVAS EasyBridge

Time-saving Solution

Provides districts with single sign-on support and automated class rostering. Contact your Savvas Account Manager for details.





Learn more at Savvas.com/dnealian-handwriting



Savvas.com 800-848-9500

Copyright © 2021 Savvas Learning Company LLC. All Rights Reserved. **Savvas**[®] and **Savvas Learning Company*** are the exclusive trademarks of Savvas Learning Company LLC in the US and in other countries.

Join the Conversation @SavvasLearning



Get Fresh Ideas for Teaching Blog.Savvas.com